

Model Number B200-60D-021-XX-XX

### Milano - 60" Double Bowl

#### Features

- Wall hung 60" vanity : 33-1/2"(852mm)H x 18"(458mm)D x 59-1/4" (1505mm)W
- Furniture grade plywood layered with solid wood veneer and protected with several coats of polyurethane.
- Matching finish inside out
- Six fully adjustable drawers with full-extension soft-close hardware.
- Bottom drawers include adjustable tempered glass dividers
- Tall center drawer includes an interior pull-out drawer
- •Feet option: 4 L-Feet, 2 S-Feet or C-Base in Polished Chrome, Brushed Nickel, Polished Nickel, Matte Black, or Satin Brass

# Specification & Installation Guide

#### **Top/Basin options**

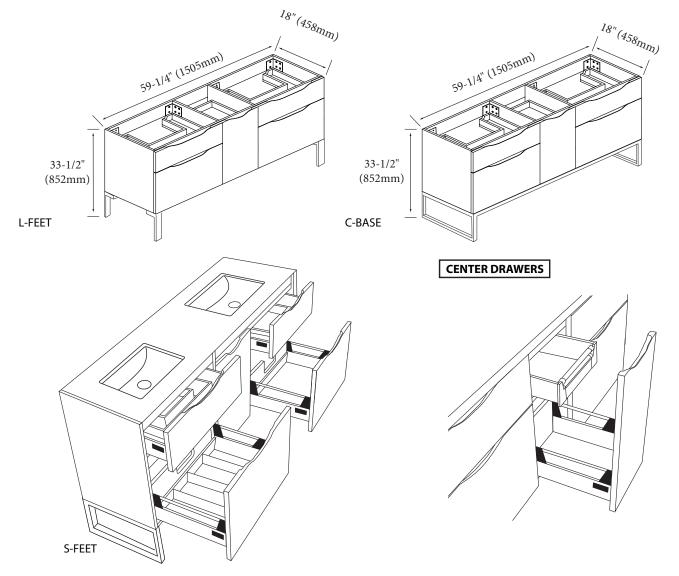
- Quartzstone<sup>™</sup> top & White ceramic basin
- Glossy White X-Stone top/basin 1-1/2"H
- Glossy White Trough Sink 4-1/2"H
- Glossy or Matte White X-Stone flat countertop

#### Package Dimensions

63" x 22"x 27"

#### Weight

225 lbs. / 103 kgs



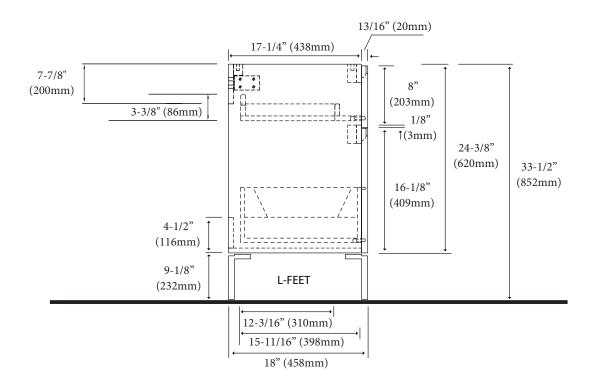
For clarification, please contact Madeli Customer Care at (800)819-6988 or (305)718-8817 Ext. 1 or service@madeli.com All dimentions are approximate and subject to standard tolerance. Specifications subject to change without prior notice.



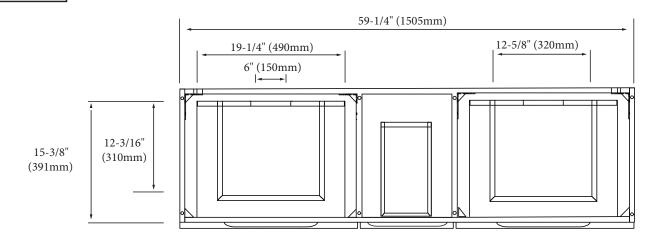
## Milano - 60" Double Bowl

### Specification & Installation Guide

SIDE VIEW



TOP VIEW



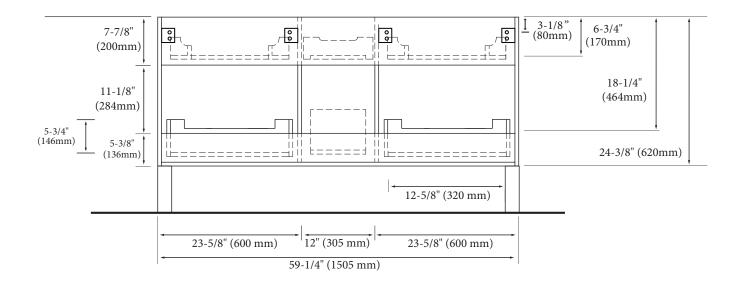
For clarification, please contact Madeli Customer Care at (800)819-6988 or (305)718-8817 Ext. 1 or service@madeli.com All dimentions are approximate and subject to standard tolerance. Specifications subject to change without prior notice. 02 | Page



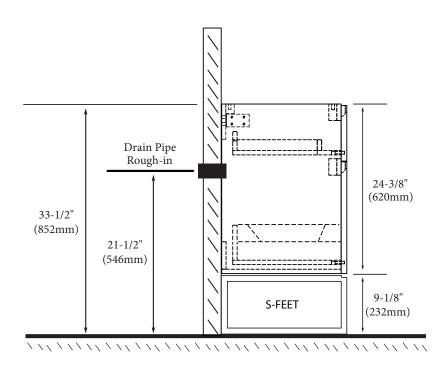
### Milano - 60" Double Bowl

### Specification & Installation Guide

**BACK VIEW** 



**ROUGH-IN DIMENSIONS** 



03 | Page

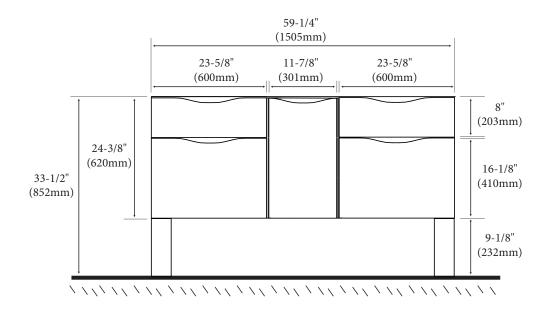
For clarification, please contact Madeli Customer Care at (800)819-6988 or (305)718-8817 Ext. 1 or service@madeli.com All dimentions are approximate and subject to standard tolerance. Specifications subject to change without prior notice.



### Milano - 60" Double Bowl

## Specification & Installation Guide

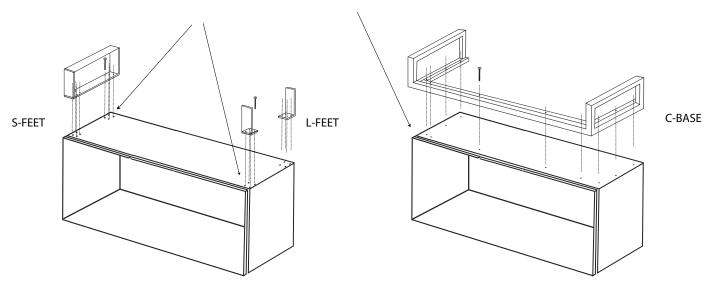
#### **FRONT VIEW**



#### INSTALLATION INSTRUCTIONS

#### 1. Install feet

- 1. Remove drawers and place vanity upside down
- 2. Place feet in indicated positions
- 3. Mark screw locations
- 4. Pre-drill holes with 5/64, 3/32 or 7/64 drill bit about 1/2" deep
- 5. DO NOT OVER TIGHTEN THE SCREWS. DOING SO WILL SPLIT THE WOOD SIDE PANEL
- 6. If using a regular battery drill, set clutch to minimum and increase setting as needed
- 7. DO NOT USE AN IMPACT DRILL. IT WILL SPLIT THE WOOD SIDE PANEL



04 | Page

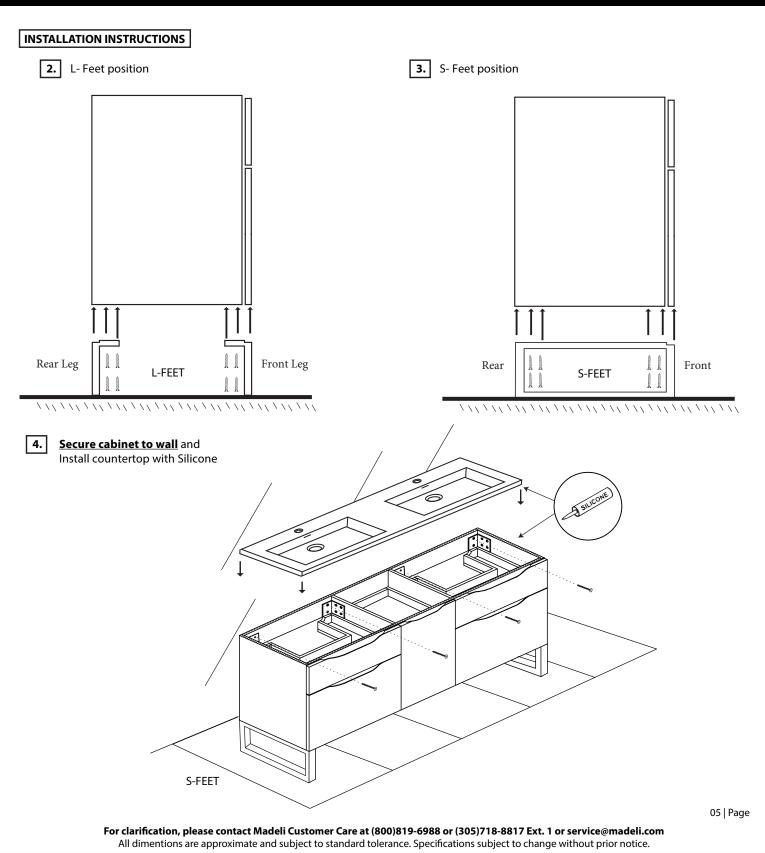
For clarification, please contact Madeli Customer Care at (800)819-6988 or (305)718-8817 Ext. 1 or service@madeli.com All dimentions are approximate and subject to standard tolerance. Specifications subject to change without prior notice.



Model Number B200-60D-021-XX-XX

#### Milano - 60" Double Bowl

## Specification & Installation Guide



Madeli, USA LLC | 9710 NW 110th Ave., Suite 1 | Miami , FL 33178 | madeli.com Tel: 305-718-8817 | Fax: 305-718-8477 | Toll Free: 1-800-819-6988